Projects in Construction

(as of 11-12-19)

Item 4

	_					<u> </u>								
PSH Project Name	CD	PEP	HHH Project Award	Total Development Cost Approved in PEP	Updated Total Development Cost	TDC Per Unit	HHH Per Unit	Total Units	Total PSH Units	Constr. Start Date Approved in PEP	Updated Constr. Start Date	NTP Issued	Est. Constr. Completion Date	Percent Complete
88th & Vermont	8	2018	\$9,680,000	\$36,285,371	\$34,069,046	\$549,501	\$156,129	62	46	1/1/2018	4/2/2018	4/2/2018	12/31/2019	94%
	13	2018	\$3,513,721	\$53,717,019	\$54,278,996	\$444,910	\$28,801	122	90	11/1/2017	12/20/2017	12/20/2017	3/20/2020	74%
Six Four Nine	14	2018	\$5,500,000	\$26,478,534	\$28,407,343	\$516,497	\$100,000	55	28	10/31/2017	4/18/2018	4/18/2018	2/5/2020	67%
Casa del Sol	6	2018	\$8,065,143	\$19,655,785	\$21,894,257	\$497,597	\$183,299	44	43	3/31/2018	9/27/2018	9/27/2018	4/1/2020	60%
	8	2019	\$4,660,033	\$12,003,942	\$11,440,379	\$346,678	\$141,213	33	32	5/1/2018	5/2/2019	5/2/2019	2/1/2020	42%
(fka Cambria	1	2019	\$12,000,000	\$26,387,793	\$28,478,153	\$499,617	\$210,526	57	56	12/1/2018	2/7/2019	2/7/2019	8/7/2020	37%
FLOR 401 Lofts	14	2018	\$11,980,000	\$39,369,988	\$55,658,910	\$562,211	\$121,010	99	49	6/1/2018	1/1/2019	12/7/2018	4/30/2021	36%
	7	2019	\$10,340,000	\$23,725,808	\$25,180,788	\$524,600	\$215,417	48	47	12/23/2018	4/4/2019	4/4/2019	10/2/2020	33%
RISE Apartments	9	2018	\$9,500,000	\$21,038,903	\$32,489,520	\$569,992	\$166,667	57	56	10/1/2017	12/7/2018	12/7/2018	10/28/2020	32%
Casa de Rosas Campus	9	2019	\$7,920,000	\$18,938,064	\$19,825,000	\$535,811	\$214,054	37	36	7/1/2018	5/2/2019	5/2/2019	5/27/2020	25%
		NameCD88th & Vermont888th & Vermont8PATH Metro Villas Phase 213649 LOFTS (aka Six Four Nine Lofts)14Casa del Sol6Western Avenue Apartments (fka Cambria Apts)8Aria Apartments (fka Cambria Apts)14FLOR 401 Lofts14Metamorphosis on Foothill7RISE Apartments Casa de Rosas9	NameCDPEP88th & Vermont8201888th & Vermont82018PATH Metro Villas Phase 2132018649 LOFTS (aka Six Four Nine Lofts)142018Casa del Sol62018Western Avenue Apartments82019Aria Apartments (fka Cambria Apts)142018FLOR 401 Lofts142018Metamorphosis on Foothill72019RISE Apartments Casa de Rosas92018	NameCDPEPAward88th & Vermont82018\$9,680,000PATH Metro Villas Phase 2132018\$3,513,721649 LOFTS (aka Six Four Nine Lofts)142018\$5,500,000Casa del Sol62018\$8,065,143Western Avenue Apartments (fka Cambria Apts)82019\$4,660,033FLOR 401 Lofts142019\$12,000,000Metamorphosis on Foothill72019\$10,340,000RISE Apartments Gasa de Rosas92018\$9,500,000	PSH Project NameCDPEPHHH Project AwardDevelopment Cost Approved in PEP88th & Vermont 882018\$9,680,000\$36,285,371PATH Metro Villas Phase 2132018\$3,513,721\$53,717,019649 LOFTS (aka Six Four Nine Lofts)142018\$5,500,000\$226,478,534Casa del Sol62018\$8,065,143\$19,655,785Western Avenue Apartments (fka Cambria Apts)82019\$4,660,033\$12,003,942FLOR 401 Lofts142018\$11,980,000\$26,387,793FLOR 401 Lofts142018\$11,980,000\$23,725,808Metamorphosis on Foothill72019\$10,340,000\$21,038,903RISE Apartments Casa de Rosas92018\$9,500,000\$21,038,903	PSH Project Name CD PEP HHH Project Award Development Cost Approved in PEP Updated Total Development Cost 88th & Vermont 8 2018 \$9,680,000 \$36,285,371 \$34,069,046 PATH Metro Villas Phase 2 13 2018 \$9,680,000 \$36,285,371 \$34,069,046 649 LOFTS (aka Six Four Nine Lofts) 14 2018 \$3,513,721 \$53,717,019 \$54,278,996 Casa del Sol 6 2018 \$5,500,000 \$26,478,534 \$28,407,343 Casa del Sol 6 2018 \$8,065,143 \$19,655,785 \$21,894,257 Western Avenue Apartments 1 2019 \$12,000,000 \$26,387,793 \$28,478,153 FLOR 401 Lofts 14 2018 \$11,980,000 \$39,369,988 \$55,658,910 Metamorphosis on Foothill 7 2019 \$10,340,000 \$23,725,808 \$25,180,788 RISE Apartments 9 2018 \$9,500,000 \$21,038,903 \$32,489,520 Casa de Rosas 9 2018 \$9,500,000 \$21,038,903 \$32,489,	PSH Project Name CD PEP HHH Project Award Development Cost Approved in PEP Opdated fortal Development Cost TDC Per Unit 88th & Vermont 8 2018 \$9,680,000 \$36,285,371 \$34,069,046 \$549,501 PATH Metro Villas Phase 2 13 2018 \$3,513,721 \$53,717,019 \$54,278,996 \$444,910 649 LOFTS (aka Six Four Nine Lofts) 14 2018 \$5,500,000 \$26,478,534 \$28,407,343 \$516,497 Casa del Sol 6 2018 \$4,660,033 \$12,003,942 \$11,440,379 \$346,678 Aria Apartments (fka Cambria Apts) 1 2019 \$12,000,000 \$26,387,793 \$28,478,153 \$499,617 Metamorphosis on Foothill 14 2018 \$11,980,000 \$39,369,988 \$55,658,910 \$562,211 Metamorphosis on Foothill 7 2018 \$10,340,000 \$23,725,808 \$25,180,788 \$524,600 RISE Apartments on Foothill 9 2018 \$9,500,000 \$21,038,903 \$32,489,520 \$569,992 Casa de Rosas 5	PSH Project Name CD PEP HHH Project Award Development Cost Approved in PEP Unit HHH Per Unit 88th & Vermont 8 2018 \$9,680,000 \$36,285,371 \$34,069,046 \$549,501 \$156,129 PATH Metro Villas Phase 2 13 2018 \$3,513,721 \$53,717,019 \$54,278,996 \$444,910 \$28,801 649 LOFTS (aka Six Four Nine Lofts) 14 2018 \$5,500,000 \$26,478,534 \$28,407,343 \$516,497 \$100,000 Casa del Sol 6 2018 \$8,065,143 \$19,655,785 \$21,894,257 \$497,597 \$183,299 Western Avenue Apartments (réa Cambria Apts) 1 2019 \$12,000,000 \$26,387,793 \$28,478,153 \$499,617 \$210,526 FLOR 401 Lofts 14 2018 \$11,980,000 \$39,369,988 \$55,658,910 \$562,211 \$121,010 Metamorphosis on Foothill 7 2019 \$10,340,000 \$23,725,808 \$25,180,788 \$524,600 \$215,417 RISE Apartments (rea Gamorphosis on Foothill 9 2018 \$9,	PSH Project Name CD PEP HHH Project Award Development Cost Approved in PEP Opdated Total Development Cost TDC Per Unit HHH Per Unit Total Unit 88th & Vermont 8 2018 \$9,680,000 \$36,285,371 \$34,069,046 \$549,501 \$156,129 62 PATH Metro Villas Phase 2 13 2018 \$3,513,721 \$53,717,019 \$54,278,996 \$444,910 \$28,801 122 649 LOFTS (aka Six Four Nine Lofts) 14 2018 \$5,500,000 \$26,478,534 \$28,407,343 \$516,497 \$100,000 55 Casa del Sol Apartments 6 2018 \$8,065,143 \$19,655,785 \$21,894,257 \$497,597 \$183,299 44 Western Avenue Apartments (fka Cambria Apartments 1 2019 \$12,000,000 \$26,387,793 \$28,478,153 \$499,617 \$210,526 57 FLOR 401 Lofts 14 2019 \$12,000,000 \$39,369,988 \$55,658,910 \$562,211 \$121,010 99 Metamorphosis on Foothill 7 2019 \$10,340,000 \$23,725,808 <td>PSH Project Name CD PEP HHH Project Award Development Cost Approved in PEP Development Development Cost TDC Per Unit HHH Per Unit Total Units Units<td>PSH Project Name CD PEP HHH Project Award Development Cost Opdated Iotal Development Cost TD C Per Unit HHH Per Unit Total Unit Iotal Public Io</td><td>PSH Project Name CD PEP HHH Project Award Development Cost Approved in PEP Total Cost Total Units Total Units Date PSH Pict Date Approved in Cost Cost 88th & Vermont 8 2018 \$9,680,000 \$36,285,371 \$34,069,046 \$549,501 \$156,129 62 46 1/1/2018 4/2/2018 PATH Metro Villas Phase 2 13 2018 \$3,513,721 \$53,717,019 \$54,278,996 \$444,910 \$28,801 122 90 11/1/2017 1/200/2017 649 LOFTS (aka Six Four Nine Lofts) 14 2018 \$5,500,000 \$26,478,534 \$28,407,343 \$516,497 \$100,000 55 28 10/31/2017 4/18/2018 Casa del Sol (Afa Apartments (Ha Casmbria Apartments 6 2018 \$8,065,143 \$19,655,785 \$21,894,257 \$497,597 \$183,299 44 43 3/31/2018 \$1/2/2018 Casa del Sol (Afa Apartments (Ha Casmbria Aparten Asen (Ha Casmbria Aparten Sol 2019 \$12,000,000 \$26,387,793 \$28,478,153 \$499,617 \$210,526 57 56</td><td>PSH Project Name OP HHH Project Award Development Cost Approved in PEP Unit Unit Otal Unit Date Unit Date Output Date Approved Unit Date Output Date Approved Unit Date Unit Dission<!--</td--><td>PSH Project. Name PEP HHH Project. Award Development (n PEP) Opper Cost TDC Pw Unit HHH Project. Unit Total Units Opper Cost Date Support (n PEP) Opper Cost Cost Support (n PEP) Date Units Date Support (n PEP) Date Support (n PEP) Opper Cost Support (n PEP) Exc. Constr. Support (n PEP) Date Support (n PEP) Opper Cost Support (n PEP) Date Support (n PEP) Opper Cost Date Support (n PEP) Opper Cost Support (n PEP) Opper Cost Support (n PEP) Date Support (n PEP) Opper Cost Support (n PEP) Date Support (n Support) Date Support (n Support)</td></td></td>	PSH Project Name CD PEP HHH Project Award Development Cost Approved in PEP Development Development Cost TDC Per Unit HHH Per Unit Total Units Units <td>PSH Project Name CD PEP HHH Project Award Development Cost Opdated Iotal Development Cost TD C Per Unit HHH Per Unit Total Unit Iotal Public Io</td> <td>PSH Project Name CD PEP HHH Project Award Development Cost Approved in PEP Total Cost Total Units Total Units Date PSH Pict Date Approved in Cost Cost 88th & Vermont 8 2018 \$9,680,000 \$36,285,371 \$34,069,046 \$549,501 \$156,129 62 46 1/1/2018 4/2/2018 PATH Metro Villas Phase 2 13 2018 \$3,513,721 \$53,717,019 \$54,278,996 \$444,910 \$28,801 122 90 11/1/2017 1/200/2017 649 LOFTS (aka Six Four Nine Lofts) 14 2018 \$5,500,000 \$26,478,534 \$28,407,343 \$516,497 \$100,000 55 28 10/31/2017 4/18/2018 Casa del Sol (Afa Apartments (Ha Casmbria Apartments 6 2018 \$8,065,143 \$19,655,785 \$21,894,257 \$497,597 \$183,299 44 43 3/31/2018 \$1/2/2018 Casa del Sol (Afa Apartments (Ha Casmbria Aparten Asen (Ha Casmbria Aparten Sol 2019 \$12,000,000 \$26,387,793 \$28,478,153 \$499,617 \$210,526 57 56</td> <td>PSH Project Name OP HHH Project Award Development Cost Approved in PEP Unit Unit Otal Unit Date Unit Date Output Date Approved Unit Date Output Date Approved Unit Date Unit Dission<!--</td--><td>PSH Project. Name PEP HHH Project. Award Development (n PEP) Opper Cost TDC Pw Unit HHH Project. Unit Total Units Opper Cost Date Support (n PEP) Opper Cost Cost Support (n PEP) Date Units Date Support (n PEP) Date Support (n PEP) Opper Cost Support (n PEP) Exc. Constr. Support (n PEP) Date Support (n PEP) Opper Cost Support (n PEP) Date Support (n PEP) Opper Cost Date Support (n PEP) Opper Cost Support (n PEP) Opper Cost Support (n PEP) Date Support (n PEP) Opper Cost Support (n PEP) Date Support (n Support) Date Support (n Support)</td></td>	PSH Project Name CD PEP HHH Project Award Development Cost Opdated Iotal Development Cost TD C Per Unit HHH Per Unit Total Unit Iotal Public Io	PSH Project Name CD PEP HHH Project Award Development Cost Approved in PEP Total Cost Total Units Total Units Date PSH Pict Date Approved in Cost Cost 88th & Vermont 8 2018 \$9,680,000 \$36,285,371 \$34,069,046 \$549,501 \$156,129 62 46 1/1/2018 4/2/2018 PATH Metro Villas Phase 2 13 2018 \$3,513,721 \$53,717,019 \$54,278,996 \$444,910 \$28,801 122 90 11/1/2017 1/200/2017 649 LOFTS (aka Six Four Nine Lofts) 14 2018 \$5,500,000 \$26,478,534 \$28,407,343 \$516,497 \$100,000 55 28 10/31/2017 4/18/2018 Casa del Sol (Afa Apartments (Ha Casmbria Apartments 6 2018 \$8,065,143 \$19,655,785 \$21,894,257 \$497,597 \$183,299 44 43 3/31/2018 \$1/2/2018 Casa del Sol (Afa Apartments (Ha Casmbria Aparten Asen (Ha Casmbria Aparten Sol 2019 \$12,000,000 \$26,387,793 \$28,478,153 \$499,617 \$210,526 57 56	PSH Project Name OP HHH Project Award Development Cost Approved in PEP Unit Unit Otal Unit Date Unit Date Output Date Approved Unit Date Output Date Approved Unit Date Unit Dission </td <td>PSH Project. Name PEP HHH Project. Award Development (n PEP) Opper Cost TDC Pw Unit HHH Project. Unit Total Units Opper Cost Date Support (n PEP) Opper Cost Cost Support (n PEP) Date Units Date Support (n PEP) Date Support (n PEP) Opper Cost Support (n PEP) Exc. Constr. Support (n PEP) Date Support (n PEP) Opper Cost Support (n PEP) Date Support (n PEP) Opper Cost Date Support (n PEP) Opper Cost Support (n PEP) Opper Cost Support (n PEP) Date Support (n PEP) Opper Cost Support (n PEP) Date Support (n Support) Date Support (n Support)</td>	PSH Project. Name PEP HHH Project. Award Development (n PEP) Opper Cost TDC Pw Unit HHH Project. Unit Total Units Opper Cost Date Support (n PEP) Opper Cost Cost Support (n PEP) Date Units Date Support (n PEP) Date Support (n PEP) Opper Cost Support (n PEP) Exc. Constr. Support (n PEP) Date Support (n PEP) Opper Cost Support (n PEP) Date Support (n PEP) Opper Cost Date Support (n PEP) Opper Cost Support (n PEP) Opper Cost Support (n PEP) Date Support (n PEP) Opper Cost Support (n PEP) Date Support (n Support) Date Support (n Support)

Projects in Construction (as of 11-12-19)

#	PSH Project Name	CD	PEP	HHH Project Award	Total Development Cost Approved in PEP	Updated Total Development Cost	TDC Per Unit	HHH Per Unit	Total Units	Total PSH Units	Constr. Start Date Approved in PEP	Updated Constr. Start Date	NTP Issued	Est. Constr. Completion Date	Percent Complete
	Residences on Main	9	2019	\$10,780,000	\$24,588,641	\$30,179,651	\$603,593	\$215,600	50	49	12/1/2018	4/11/2019	4/30/2019	10/2/2020	24%
12	McCadden Plaza Youth Housing	4	2018	\$5,018,298	\$10,036,596	\$13,036,552	\$501,406	\$193,011	26	25	11/1/2017	11/27/2018	11/27/2018	4/1/2020	22%
	Gramercy Place Apartments	10	2019	\$9,920,000	\$36,315,577	\$42,793,953	\$668,656	\$155,000	64	31	12/1/2018	5/16/2019	5/16/2019	1/16/2021	21%
	SP7 Apartments	14	2018	\$12,000,000	\$35,035,594	\$50,612,532	\$506,125	\$120,000	100	55	7/1/2018	10/3/2018	10/3/2018	11/6/2020	20%
15	McCadden Campus Senior (aka McCadden Plaza Senior)	4	2019	\$5,500,000	\$44,053,286	\$50,639,484	\$516,729	\$56,122	98	25	12/23/2018	2/13/2019	2/13/2019	8/13/2020	13%
16	Hartford Villa Apartments	1	2019	\$12,000,000	\$43,159,535	\$44,859,535	\$444,154	\$118,812	101	100	9/1/2018	1/24/2019	1/24/2019	1/22/2021	11%
17	The Pointe on Vermont	8	2018	\$7,900,000	\$21,236,930	\$24,829,321	\$496,586	\$158,000	50	25	1/22/2018	7/31/2019	7/31/2019	1/28/2021	8%
	Vermont Corridor Apartments (fka 433 Vermont Apts)	10	2019	\$7,200,000	\$48,889,129	\$51,352,600	\$713,231	\$100,000	72	36	3/1/2019	7/2/2019	7/2/2019	2/18/2021	7%
19	Rosa De Castilla Apartments	14	2019	\$12,000,000	\$44,056,994	\$49,065,112	\$577,237	\$141,176	85	63	1/15/2019	6/3/2019	6/3/2019	10/1/2020	5%
ΤΟΤΑΙ	_			\$165,477,195	\$584,973,489	\$35,215,322	\$530,270	\$147,097	1,260	892					

2



88th & Vermont Apts – 94% Complete (as of 11-12-19)



Located at 8707-27 S. Menlo Apts. Bldg 2 residential. View from Menlo & 88th.



Located at 8707-27 S. Vermont. Building 1 & facilities view from 88th & Vermont.



PATH Metro Villas II – 74% Complete (as of 11-12-19)



View of the site at corner of Beverly Blvd & Madison Ave.



649 Lofts - 67% Complete (as of 11-12-19)



Located at 649 S. Wall St. View from across the street of 7th St. & Wall St.



Casa del Sol – 60% Complete (as of 11-12-19)



Located at 10966 Ratner St. View from across street of site.



Western Avenue Apartments – 42% Complete (as of 11-12-19)



View from across site at 5501 S. Western Ave.




Aria Apartments (formerly Cambria Apts.) – 37% Complete (as of 11-12-19)



Located at 1532-38 Cambria St. View from across the street of site.



Flor 401 Lofts – 36% Complete (as of 11-12-19)



Located at 401 E 7th St. View from across the street.



Metamorphosis on Foothill – 33% Complete (as of 11-12-19)



View of the two buildings from front of the site at 13574 Foothill Blvd.




RISE Apartments – 32% Complete (as of 11-12-19)



Located at 4050-60 S. Figueroa St. View from across the street of site.



Casa De Rosas Campus – 25% Complete (as of 11-12-19)



View from across the street on Adams St. & Hoover.



Residences on Main – 24% Complete (as of 11-12-19)



View from across the street on Main & 69th St.



McCadden Plaza Youth Housing – 22% Complete (as of 11-12-19)



Located at 1119 N. Mc Cadden Pl. View from the front of site.



Gramercy Pl – 21% Complete (as of 11-12-19)



Street view from entrance to site at Washington & Gramercy. .



SP 7 Apartments – 20% Complete (as of 11-12-19)



Located at 519 E 7th St. View from across the street on 7th St.




McCadden Plaza Sr. – 13% Complete (as of 11-12-19)



Located at 1119 N. Mc Cadden Pl. Street view from front of site on Las Palmas St.



Hartford Villa Apartments – 11% Complete (as of 11-12-19)



View from inside the construction fence at 445 S. Harford Ave.



The Pointe On Vermont – 8% Complete (as of 11-12-19)



View from inside of the construction fence at 7600 S Vermont.

Vermont Corridor Apts (formerly 433 Vermont) – 7% Complete HOUSING+COMMUNITY Investment Department



View from inside of the construction fence at 433 S Vermont .



Rosa De Castilla Apartments – 5% Complete (as of 11-12-19)



View from inside the construction fence at 4208 E. Huntington Dr. South.



Projects with Closed Loans Pending Construction

(as of 11-12-19)

#	PSH Project Name	CD	PEP	HHH Project Award	Total Development Cost Approved in PEP	Updated Total Development Cost	TDC Per Unit	HHH Per Unit	Total Units	Total PSH Units	Constr. Start Date Approved in PEP	Updated Constr. Start Date	NTP Issued	Est. Constr. Completion Date	Percent Complete
20	Missouri Place Apartments	11	2019	\$11,520,000	\$33,621,721	\$44,602,996	\$602,743	\$155,676	74	44	12/1/2018	11/19/2019	11/4/2019	5/19/2021	0%
	West Third Apartments	1	2019	\$10,291,998	\$42,772,025	\$42,389,586	\$309,413	\$75,124	137	136	5/1/2018	12/15/2019	n/a	9/1/2021	0%
	Broadway Apartments	9	2019	\$4,443,480	\$9,841,430	\$13,788,520	\$393,958	\$126,957	35	34	8/23/2018	12/15/2019	n/a	9/1/2020	0%
	TOTAL			\$26,255,478	\$86,235,176	\$33,593,700	\$435,371	\$119,252	246	214					



HHH Progress Updates (as of 11-12-19)

Projects in the PEP (33 Projects)

- 22 projects have closed.
 - **19** are in construction.
 - \circ 3 are waiting to begin construction.
- 11 projects are in Predevelopment marching towards Closing.
 - 7 are targeted to close in the next 4 months.

Projects in not in PEP (79 Projects)

19 projects are in Predevelopment marching towards Closing.
4 are targeted to close in the next 4 months.

In Sum (112 Projects)

- 22 projects have closed
- 30 projects are in Predevelopment marching towards Closing.

Prop HHH Facilities Program Fiscal Year 2017-18 Bond Issuance

	Facilities Project Name	Organization	CD	HHH Project Award	Total Project Cost	Project Type	Construction Start Date Approved in PEP	Construction Start Date (Updated)	NTP Issued	Construction Completion Date		
1	South Campus	LA Family Housing	6	\$1,302,500	\$4,802,500	Center	10/1/2017	6/30/2018 (Actual)	6/30/2018	4/15/2019 Actual		
2	88th and Vermont Youth and Community Center	Community Build	8	\$3,245,154	\$3,792,365	Center	12/1/2017	4/2/2018 (Actual)	4/2/2018	11/30/2019 (Estimated)		
3	Joshua House Health Center	Los Angeles Christian Helath Centers	14	\$3,700,000	\$23,238,840	Clinic	10/1/2017	4/18/2018 (Actual)	4/18/2018	2/5/2020 (Estimated)		
City	City Sponsored Site											
4	CD 8 Navigation Center*	City-sponsored	8	\$3,245,000	\$8,984,260	Center	10/1/2017	11/5/2018 (Actual)	11/1/2018	7/2020 (Updated)		

4	CD 8 Navigation Center*	City-sponsored	8	\$3,245,000	\$8,984,260	Center	10/1/2017	(Actual)	11/1/2018	(Updated)
	TOTAL			\$11,492,654	\$40,817,965					
	* Additional funding was committed to the CD8 Navigation Center project in the Prop HHH Facilities Program 2018-19 Bond Issuance for a total current budget of \$8.98 million.									

Green font = project under construction Blue font = project completed

Prop HHH Facilities Program Fiscal Year 2018-19 Bond Issuance

	Facilities Project Name	Organization	CD	HHH Project Award	Total Project Cost	Project Type	Construction Start Date Approved in PEP	Construction Start Date (Updated)	NTP Issued	Construction Completion Date (Updated)
	Non-City Sponsored Sites –	Executed Contracts								
1	The Midnight Mission Center	Midnight Mission	14	\$3,100,000	\$3,100,000	Shelter	10/1/2018	12/27/2019	TBD	11/20/2020
2	Fannie Lou Hammer Emergency Shelter	Jenessee Center	10	\$750,800	\$750,800	DV Shelter	1/1/2019	11/15/2019 (Actual)	11/15/2019	8/11/2020
3	Primary Care Wellness Project	St. John's Well Child and Family Center	9	\$3,500,000	\$3,500,000	Clinic	8/1/2018	12/15/2019	TBD	5/15/2020
4	Village Renovation	The People Concern	14	\$1,367,150	\$1,367,150	Transitional Housing	9/1/2018	11/12/2019 (Actual)	11/12/2019	2/7/2020
5	H2 Seismic Retrofit & ADA Accessibility Project	Haven Hills	3	\$599,824	\$623,824	DV Shelter	9/1/2018	11/13/2019 (Actual)	11/13/2019	2/28/2021
6	Service Center Minor Rehabilitation Project	Haven Hills	3	\$100,000	\$100,000	DV Shelter	3/1/2019	11/13/2019 (Actual)	11/13/2019	2/28/2021
7	Crisis Shelter ADA Accessibility Compliance Project	Haven Hills	3	\$278,338	\$278,338	DV Shelter	7/1/2018	11/13/2019 (Actual)	11/13/2019	2/28/2021
8	St. Barnabas Senior Center of Los Angeles	St. Barnabas Senior Center	1	\$276,955	\$276,955	Center	1/1/2019	7/27/2019 (Actual)	7/27/2019	6/2020
9	The Good Seed	Good Seed Community Development Corp.	8	\$172,500	\$172,500	Shelter	10/1/2018	12/1/2019	TBD	2/28/2020
10	PATH's Interim Facility	People Assisting the Homeless (PATH)	13	\$1,945,468	\$1,945,468	Transitional Housing	9/1/2018	10/15/2019	TBD	3/1/2020
11	Ruth's Place	Coalition for Responsible Community Development	9	\$3,500,000	\$3,500,000	Shelter	10/1/2018	12/1/2019	TBD	6/1/2020
12	Viki's House	Los Angeles House of Ruth	14	\$1,219,185	\$1,432,675	DV Shelter	8/1/2018	1/15/2020	TBD	6/1/2020 26

Green font = project under construction Blue font = project completed

Prop HHH Facilities Program Fiscal Year 2018-19 Bond Issuance

	Facilities Project Name	Organization	CD	HHH Project Award	Total Project Cost	Project Type	Construction Start Date Approved in PEP	Construction Start Date (Updated)	NTP Issued	Construction Completion Date		
	Non-City Sponsored Sites – Continued	Executed Contracts										
13	WLCAC Homeless and Housing Access Center	Watts Labor Action Committee	15	\$1,839,666	\$2,057,781	Center	3/1/2019	1/31/2020	TBD	7/31/2020		
14	Kosumosu Transitional Facility	Little Tokyo Service Center Community Development corporation	14	\$943,191	\$2,914,471	DV Shelter	9/1/2018	1/1/2020	TBD	7/2020		
15	La Posada	New Economics for Women	1	\$2,974,841	\$2,974,841	Transitional Housing	9/1/2018	6/1/2019 (Actual)	6/1/2019	1/31/2020		
16	Wraparound Recuperative Care Center	Volunteers of America Los Angeles	9	\$1,742,200	\$2,344,380	Shelter	8/1/2018	2/28/2020	TBD	2/28/2021		
	Non-City Sponsored Sites – Contract Not Yet Executed											
17	Veteran Opportunity Center	New Directions, Inc.	11	\$826,980	\$926,980	Transitional Housing	10/1/2018	TBD	TBD	TBD		
	City Sponsored Sites											
18	Sherman Way Navigation Center	City of Los Angeles	2	\$6,520,914	\$6,520,914	Center	1/1/2019	4/26/2019	4/25/2019	10/2019 (Updated)		
19	Women's Bridge Housing	City of Los Angeles	4	\$3,565,223	\$3,565,223	Shelter	10/1/2018	11/1/2018	11/1/2018	7/31/2019		
20	CD8 Navigation Center	City of Los Angeles	8	\$5,950,784	\$8,984,260	Center	10/1/2017	11/5/2018 (Actual)	11/1/2018	7/2020 (Updated)		
21	Navigation Center at San Pedro Harbor Police Station	City of Los Angeles	15	\$4,150,000	Pending Report- Back to Council	Center	2/1/2019	2/1/2019	TBD	2/28/2020		
	TOTAL			\$45,324,019								

Green font = project under construction Blue font = project completed

CD2 Navigation Center - 53% Complete Modular Buildings Delivered



CD4 Gardner Library – 100% Complete and Operational as of 9/16

1403 NORTH GARDNER ST.

SLEEPING AREAS





OUTDOOR GARDEN



LOUNGE AREAS







CD8 Navigation Center - 18% Complete Modular Buildings Delivered / Foundation Slab in Progress







CD15 Navigation Center – 45% Complete / Footings and Sewer Installation

