### Prop HHH PSH Loan Program Fiscal Year 2017-18 Bond Issuance

_													
#	PSH Project Name	CD	HHH Project Award	Total Development Cost Approved in 2017-18 PEP	Updated Total Development Cost	TDC Per Unit	HHH Per Unit	Total Units	Total PSH Units	Constr. Start Date Approved in 2017-18 PEP	Updated Constr. Start Date	NTP Issued	Constr. Completion Date
1	88th & Vermont	8	\$9,680,000	\$36,285,371	\$34,069,046	\$549,501	\$156,129	62	46	1/1/2018	4/2/2018	4/2/2018	11/30/2019 (Estimated)
2	PATH Metro Villas Phase II	13	\$3,513,721	\$53,717,019	\$55,050,829	\$451,236	\$28,801	122	90	11/1/2017	12/20/2017	12/20/2017	03/20/2020 (Estimated)
3	Six Four Nine Lofts	14	\$5,500,000	\$26,478,534	\$28,407,343	\$516,497	\$100,000	55	28	10/31/2017	4/18/2018	4/18/2018	10/16/2019 (Estimated)
4	(McCadden Youth) AMRCTAY	4	\$5,018,298	\$10,036,596	\$13,036,552	\$501,406	\$193,011	26	25	11/1/2017	11/27/2018	11/27/2018	04/01/2020 (Estimated)
5	Casa del Sol	6	\$8,065,143	\$19,655,785	\$21,789,065	\$495,206	\$183,299	44	43	3/31/2018	9/27/2018	9/27/2018	04/01/2020 (Estimated)
6	FLOR 401 Lofts	14	\$11,980,000	\$39,369,988	\$49,687,818	\$501,897	\$121,010	99	49	6/1/2018	12/7/2018	12/7/2018	10/16/2020 (Estimated)
7	RISE Apartments	9	\$9,500,000	\$21,038,903	\$31,744,893	\$556,928	\$166,667	57	56	10/1/2017	12/7/2018	12/7/2018	07/31/2020 (Estimated)
8	SP7 Apartments Recap	14	\$12,000,000	\$35,035,594	\$49,879,526	\$498,795	\$120,000	100	55	7/1/2018	10/3/2018	10/3/2018	11/06/2020 (Estimated)
9	The Pointe on Vermont	8	\$7,900,000	\$21,236,930	\$27,262,166	\$545,243	\$158,000	50	25	1/22/2018	6/24/2019	TBD	11/16/2020 (Estimate)
	Subtotal:			\$262,854,720	\$310,927,238	*\$512,968	*\$136,124	615	417				

<sup>\*</sup> Indicates Average

Prop HHH PSH Loan Program Fiscal Year 2018-19 Bond Issuance

#	PSH Project Name	CD	HHH Project Award	Total Development Cost Approved in 2017-18 PEP	Updated Total Development Cost	TDC Per Unit	HHH Per Unit	Total Units	Total PSH Units	Constr. Start Date Approved in 2017-18 PEP	Updated Constr. Start Date	NTP Issued	Constr. Completion Date
10	Depot at Hyde Park	8	\$7,200,000	\$23,256,685	\$25,116,685	\$584,109	\$167,442	43	25	12/23/2018	1/13/2020	TBD	7/6/2021
11	Adams Terrace	10	\$12,000,000	\$42,363,034	\$42,363,034	\$492,593	\$139,535	86	43	12/1/2018	1/13/2020	TBD	7/6/2021
117	McCadden Seniors	4	\$5,500,000	\$44,053,286	\$50,639,484	\$516,729	\$56,122.45	98	25	12/23/2018	2/13/2019	2/14/2019	5/31/2020
13	PATH Villas Hollywood	13	\$12,320,000	\$33,769,951	\$41,337,445	\$688,957	\$205,333	60	49	6/12/2019	11/25/2019	TBD	6/4/2021
l	Gramercy Place Apartments	10	\$9,920,000	\$36,315,577	\$42,793,953	\$668,656	\$155,000	64	31	12/1/2018	5/30/2019	TBD	11/2/2020
15	Casa de Rosas Campus	9	\$7,920,000	\$18,938,064	\$20,398,954	\$551,323	\$214,054	37	36	7/1/2018	5/2/2019	5/2/2019	12/3/2020
16	Cambria Apts.	1	\$12,000,000	\$26,387,793	\$28,478,153	\$499,617	\$210,526	57	56	12/1/2018	2/7/2019	2/7/2019	9/30/2020
17	Missouri Place	11	\$11,520,000	\$33,621,721	\$44,649,982	\$603,378	\$155,676	74	37	12/1/2018	11/15/2019	TBD	6/12/2021
18	Isla de Los Angeles	8	\$11,660,000	\$21,761,570	\$25,019,928	\$463,332	\$215,926	54	53	12/1/2018	10/14/2019	TBD	4/21/2021
19	Firmin Court	1	\$11,700,000	\$30,056,520	\$38,673,468	\$604,273	\$182,813	64	42	11/1/2018	11/25/2019	TBD	6/4/2021
20	Hartford Villa Apts.	1	\$12,000,000	\$43,159,535	\$44,859,535	\$444,154	\$118,812	101	100	9/1/2018	1/24/2019	1/24/2019	9/30/2020
21	PATH Villas Montclair	10	\$9,900,000	\$26,002,599	\$40,125,126	\$872,285	\$215,217	46	45	5/1/2019	11/25/2019	TBD	6/4/2021
	E/17/2010											Agen	ida Item 6

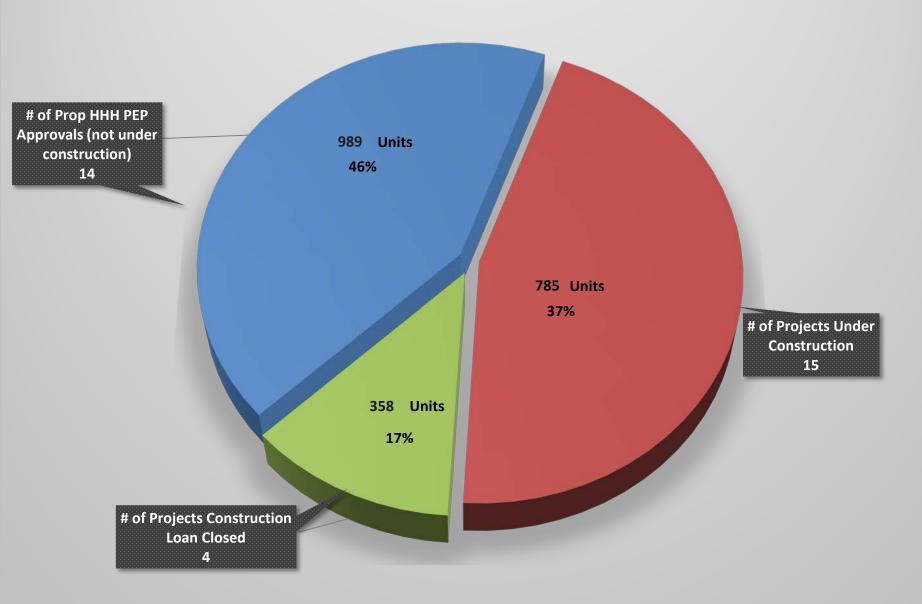
5/17/2019

### Prop HHH PSH Loan Program Fiscal Year 2018-19 Bond Issuance

#	PSH Project Name	CD	HHH Project Award	Total Development Cost Approved in 2017-18 PEP	Updated Total Development Cost	TDC Per Unit	HHH Per Unit	Total Units	Total PSH Units	Constr. Start Date Approved in 2017-18 PEP	Updated Constr. Start Date	NTP Issued	Constr. Completion Date
22	433 Vermont Apts.	10	\$7,200,000	\$48,889,129	\$51,352,600	\$713,231	\$100,000	72	36	3/1/2019	5/28/2019	TBD	11/20/2020
23	Residences on Main	9	\$10,780,000	\$24,588,641	\$30,179,651	\$603,593	\$215,600	50	49	12/1/2018	4/30/2019	4/30/2019	10/30/2020
24	Summit View Apts.	7	\$10,560,000	\$24,434,827	\$26,464,827	\$540,099	\$215,510	49	48	12/1/2018	11/25/2019	TBD	6/18/2021
25	West Third Apartments	1	\$10,291,998	\$42,772,025	\$42,389,586	\$309,413	\$75,124	137	136	5/1/2018	6/14/2019	TBD	11/10/2020
26	Western Ave. Apts.	8	\$4,660,033	\$12,003,942	\$11,440,379	\$346,678	\$141,213	33	32	5/1/2018	5/2/2019	5/2/2019	11/10/2020
27	Building 205	11	\$12,000,000	\$37,994,432	\$37,994,432	\$567,081	\$179,104	67	66	5/1/2018	9/16/2019	TBD	3/26/2021
28	Building 208	11	\$11,660,000	\$35,355,102	\$35,135,102	\$650,650	\$215,926	54	53	5/1/2018	9/16/2019	TBD	3/26/2021
29	Broadway Apts.	9	\$4,443,480	\$9,841,430	\$11,520,534	\$329,158	\$126,957	35	34	8/23/2018	7/12/2019	TBD	1/20/2021
30	68th & Main Street	9	\$12,000,000	\$25,852,727	\$25,852,727	\$430,879	\$200,000	60	59	12/1/2018	1/14/2020	TBD	7/14/2021
31	Metamorphosis on Foothill	7	\$10,340,000	\$23,725,808	\$23,795,012	\$495,729	\$215,417	48	47	12/23/2018	4/4/2019	4/4/2019	10/23/2020
32	Melrose Apts.	13	\$9,240,000	\$22,816,848	\$24,115,699	\$560,830	\$214,884	43	42	3/25/2019	11/18/2019	TBD	6/18/2021
33	Rosa De Castilla Apts.	14	\$12,000,000	\$44,056,994	\$45,027,086	\$529,730	\$141,176	85	63	1/15/2019	5/20/2019	TBD	11/6/2020
	Subtotal:		\$238,815,511	\$732,018,240	\$809,723,382	*\$544,437	*\$169,968	1,517	1,207				

\* Indicates Average Agenda Item 6

## **Prop HHH Bond Issuance**





# Path Metro Villas II – 45% Complete



Path Metro Phase 2. View of site from Beverly & Madison Ave.



# 88<sup>th</sup> & Vermont Apts – 70% Complete



Located at 8707-27 S. Menlo Apts. Bldg 2 residential. View from Menlo & 88th



# 88<sup>th</sup> & Vermont – 70% Complete



Located at 8707-27 S. Vermont. Building 1 & facilities view from 88th & Vermont.



# 649 Lofts – 36% Complete



649 Lofts view from diagonal corner of 7<sup>th</sup> & Wall St.



# Casa del Sol – 12% Complete



Casa del Sol view from across the street of situs.



## Flor 401 Lofts – Construction 7%



View from third floor 649 lofts




# McCadden Plaza Youth Housing – Infrastructure & Construction 7%



View from front of situs.



# SP 7 Apartments –1% Construction Pending



Located at 519 E 7<sup>th</sup> St. View from just inside the construction fence on 7<sup>th</sup> St.



## RISE Apartments –10% Construction



Located at 4050-60 S. Figueroa St. View from just inside fence on 40<sup>th</sup> Pl.



## Arias aka Cambria 5% construction.



View from front of situs.



## Hartford 5% Construction



View from front of situs just inside the construction fence.

5/17/2019 Agenda Item 4

### Prop HHH Facilities Program Fiscal Year 2017-18 Bond Issuance

	Facilities Project Name	Organization		HHH Project Award	Total Project Cost	Project Type	Construction Start Date Approved in PEP	Construction Start Date (Updated)	NTP Issued	Construction Completion Date
	Fiscal Year 2017-18 Bond	d Issuance								
1	South Campus	LA Family Housing	6	\$1,302,500	\$4,802,500	Center	10/1/2017	6/30/2018 (Actual)	6/30/2018	5/30/2019 (Estimated)
2	88th and Vermont Youth and Community Center	Community Build	8	\$3,245,154	\$3,792,365	Center	12/1/2017	4/2/2018 (Actual)	4/2/2018	10/2019 (Estimated)
12	Joshua House Health Center	Los Angeles Christian Helath Centers	14	\$3,700,000	\$23,238,840	Clinic	10/1/2017	4/18/2018 (Actual)	4/18/2018	09/2019 (Estimated)
	City Sponsored Site									
4	CD 8 Navigation Center	City-sponsored	8	\$3,100,000	\$ 6,100,000*	Center			TBD - undergoing redesign	TBD - undergoing redesign
	TOTAL			\$11,347,654	\$37,933,705					
	* An additional \$3,000,000 was committed to the CD8 Navigation Center project in the Prop HHH Facilities Program 2018-19 Bond Issuance									

<sup>\*</sup> An additional \$3,000,000 was committed to the CD8 Navigation Center project in the Prop HHH Facilities Program 2018-19 Bond Issuance

#### Prop HHH Facilities Program Fiscal Year 2018-19 Bond Issuance

				, , , ,	arri i isca		2010	<b>100</b>	110 133	aarree
	Facilities Project Name	Organization		HHH Project Award	Total Project Cost	Project Type	Construction Start Date Approved in PEP	Construction Start Date (Updated)	NTP Issued	Construction Completion Date
	Non-City Sponsored Site Contracts	s – Executed								
1	<u> </u>	Midnight Mission	14	\$3,100,000	\$3,100,000	Shelter	10/1/2018	6/1/2019	TBD	12/2019 (Updated)
2	Fannie Lou Hammer Emergency Shelter	Jenessee Center	10	\$750,800	\$750,800	DV Shelter	1/1/2019	6/10/2019	TBD	6/10/2020
3	Primary Care Wellness Project	St. John's Well Child and Family Center	9	\$3,500,000	\$3,500,000	Clinic	8/1/2018	10/1/2019	TBD	4/30/2020 (Updated)
4	Village Renovation	The People Concern	14	\$1,367,150	\$1,367,150	Transitional Housing	9/1/2018	7/31/2019	TBD	1/31/2020 (Updated)
5	H2 Seismic Retrofit & ADA Accessibility Project	Haven Hills	3	\$599,824	\$623,824	DV Shelter	9/1/2018	7/15/2019	TBD	10/30/2020 (Updated)
6	Service Center Minor Rehabilitation Project	Haven Hills	3	\$100,000	\$100,000	DV Shelter	3/1/2019	7/15/2019	TBD	10/30/2020 (Updated)
7	Crisis Shelter ADA Accessibility Compliance Project	Haven Hills	3	\$278,338	\$278,338	DV Shelter	7/1/2018	7/15/2019	TBD	10/31/2020 (Updated)

### Prop HHH Facilities Program Fiscal Year 2018-19 Bond Issuance

	Facilities Project Name	Organization	CD	HHH Project Award	Total Project Co	Project Type	Construction Start Date Approved in PEP	Construction Start Date (Updated)	NTP Issued	Construction Completion Date
8		St. Barnabas Senior Center	1	\$276,955	\$276,955	Center	1/1/2019	6/1/2019	TBD	1/31/2021 (Updated)
9	The Good Seed	Good Seed Community Development Corp.	8	\$172,500	\$172,500	Shelter	10/1/2018	6/24/2019	TBD	12/2019 (Updated)
10	PATH's Interim Facility	People Assisting the Homeless (PATH)	13	\$1,945,468	\$1,945,468	Transitional Housing	9/1/2018	8/1/2019	TBD	3/2020 (Updated)
11	Ruth's Place	Coalition for Responsible Community Development	9	\$3,500,000	\$3,500,000	Shelter	10/1/2018	6/1/2019	TBD	6/1/2020 (Updated)
12	Viki's House	Los Angeles House of Ruth	14	\$1,219,185	\$1,432,675	DV Shelter	8/1/2018	7/1/2019	TBD	9/2019 (Updated)
13	Housing Access Center	Watts Labor Action Committee	15	\$1,839,666	\$2,057,781	Center	3/1/2019	6/1/2020	TBD	1/2020 (Updated)
14	Kosumosu Transitional Facility	Little Tokyo Service Center Community Development corporation	14	\$943,191	\$2,914,471	DV Shelter	9/1/2018	6/1/2019	TBD	12/2019 (Updated)
15	La Posada	New Economics for Women	1	\$2,974,841	\$2,974,841	Transitional Housing	9/1/2018	6/1/2019	TBD	1/2/2020 (Updated)


## Prop HHH Facilities Program Fiscal Year 2018-19 Bond Issuance

		Facilities Project Name	Organization	CD	HHH Project Award	Total Project Cost	Project Type	Construction Start Date Approved in PEP	Construction Start Date (Updated)	NTP Issued	Construction Completion Date
		Non-City Sponsored Site	s – Contracts stil	l in N	egotiations						
1	.6	Veteran Opportunity Center	New Directions, Inc.	11	\$826,980	\$926,980	Transition a I Housing	10/1/2018	5/1/2019	TBD	12/2019 (Updated)
1	.7	Beverly Health Center Repoyation Project	Saban Community Clinic	5	\$784,036	\$4,262,867	N/A	N/A	N/A	N/A	N/A – Funds pending reprogramming
1	8	Recuperative Care	Volunteers of America Los Angeles	9	\$1,742,200	\$2,344,380	Shelter	8/1/2018	5/1/2019	TBD	12/2019 (Updated)
		City Sponsored Sites									
1	ч	•	City of Los Angeles	2	\$2,641,000	\$2,641,000	Center	1/1/2019	4/26/2019	4/25/2019	10/2019 (Updated)
2	Ю	•	City of Los Angeles	4	\$1,875,000	\$1,875,000	Shelter	10/1/2018	11/1/2018	11/1/2018	7/2019
2	1	I LIX NISVIGSTION LANTAR	City of Los Angeles	8	\$3,000,000	\$6,100,000	Center	10/1/2017		TBD - undergoing redesign	TBD - undergoing redesign
2	2	Nan Pedro Harnor Police	City of Los Angeles	15	\$4,150,000	\$4,150,000	Center	2/1/2019	2/1/2019	4/22/2019	2/21/2020
		TOTAL			\$37,587,134	\$47,295,030					



Agenda Item 6

#### CD4 Gardner Library – 70% Complete



Agenda Item 6



Agenda Item 6